

#### Ballet Activity Sheets - Level 2

Created with 3<sup>rd</sup> grade through 6<sup>th</sup> grade in mind.

- 1. Ballet Dot-to-Dot
- 2. Ballet Bookmark
- 3. Learn to Draw Ballet Dancer
- 4. Counting Dancers
- 5. Ballet Door Hanger
- 6. Ballet Dot-to-Dot
- 7. Counting in French
- 8. Ballet Vocabulary Definitions
- 9. Ballet Crossword Puzzle
- 10. Vocabulary Matching with Dancers
- 11. French Nouns for Ballet
- 12. Technique, Pointed Foot & Sickled Foot
- 13. Ballet Word Search
- 14. Technique, Complete the Feet
- 15. Answer Key 7-10
- 16. Answer Key II-13

Dance Teacher press

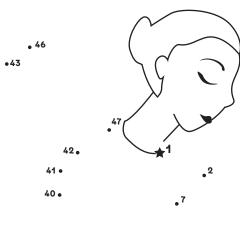
© 2016 Dance Teacher Press You have permission to print as many activity sheets as you like for your students or for home use. Not for commercial use. Please do not display any of these sheets on your studio website, or place them on the internet in any way.





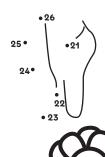


## Ballet dot-to-dot




39。 38






## Ballet bookmark



Print on card stock for best results. Color and cut out.





## Counting dancers

In ballet we say...

"solo" for I dancer



"pas de deux" dance for 2



"pas de trois" dance for 3



"pas de quatre" dance for 4





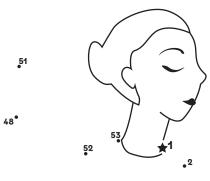
# et doorhanger



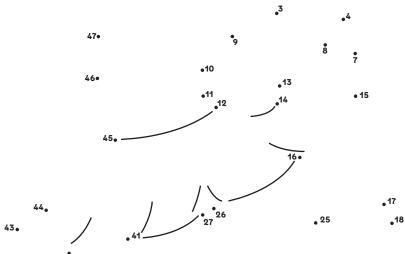
Print on card stock for best results. Color and cut out.

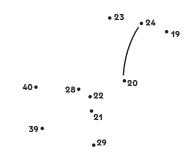






#### Ballet dot-to-dot









## Counting in French

Put the correct number from 1-6 by the French word and pronunciation.

deux (duh)

quatre (KA-truh)

SiX (seess)

trois (trwah)

un (uh)

cinq (senk)



#### Ballet vocabulary

Draw a line from the French term to the definition.

French Term

English Definition

tendu

thrown

grand plié

disengaged

dégagé

stretched

jeté

large bending

demi-plié

small bending

grand battement

raised

relevé

large beating

<sup>\*</sup> definitions taken from the *Technical Manual and Dictionary of Classical Ballet* by Gail Grant.





1				2			Zoro	) <i>CU</i> SSI	ll NO	et rd	-,
		3									
				4		5		6			
		8			]						
9					]	1. G 3. B 7. R 8. S	end ise up t tretche	transition to demi d from 1	-pointe	e or poi	
						<b>Do</b> n 2. D 3. W 4. L 5. A 6. S.	wn visengas Vhirl or arge jump f	ged			

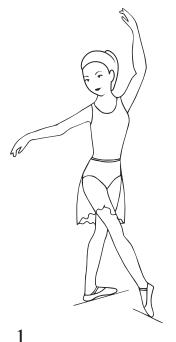



#### Ballet vocabulary

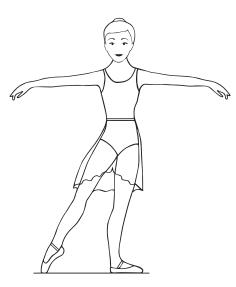
Write the term below the picture.

Arabesque Grand Jeté Bourrée


Passé Releve Croisé Devant a la Seconde















### French Nouns for ballet

Draw a line from the French word to the picture.

Cloche (klawsh)

Poisson (pwa-SAWN)


Chat (shah)

Cheval (shah-VAL)

Terre (tehr)









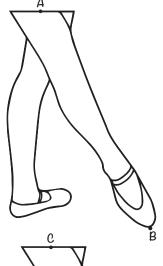






## Technique correctly pointed feet & sickled feet

Identify the correct technique.



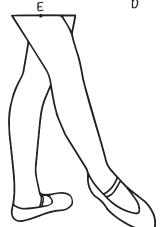
#### GOOD

Use a ruler and draw a line from A to B. In this line the thigh, ankle, and toe are all in line. This is a correctly pointed foot.



#### **VERY GOOD**

Use a ruler and draw a line from C to D. See how the ankle is slightly above or in front of the line? Ankle lifted. This is even better.



#### NOT GOOD

Use a ruler and draw a line from E to F.

See how the ankle is sagging below the line? This is a sickled foot. This is incorrect.

A sickled foot is unattractive.





#### Ballet word search

Find and circle all of the words in the list below.

S E J S J p D 0 W X XK J р р 0 N H 0 W 2 R OMQ Д E E K C H U E K T 0 X X H K p E D H N B E E N N J B p H W W U E 2 R F MK K 0 2 2 X B E R T U W p N XR 2 Q X 2 2 2 T SQ R 1 Д D U B M T SU M R XN G N p D W E M 2 p 2 U J p X W E E WRQ N V J K X C X R K X 2 2 T N J Д N W J G G C QR

PLIE ASSEMBLE
TENDU CHASSE
SAUT ARABESQUE

JETE PIROUETTE


GLISSADE






## Technique complete the feet

Draw the dancers feet using correct technique.







1st Position

2nd Position

3rd Position





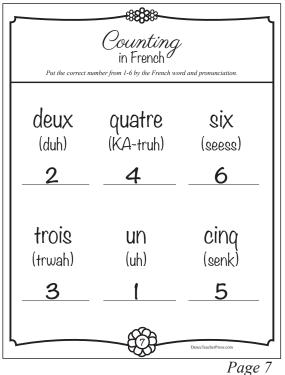
4th Position

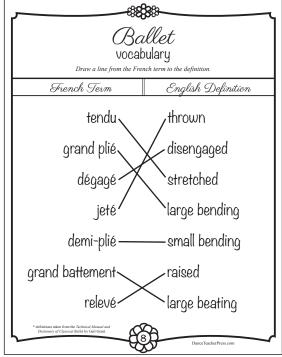


5th Position





#### Answer Key 7-10





Page 8

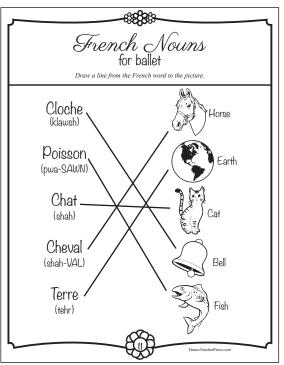


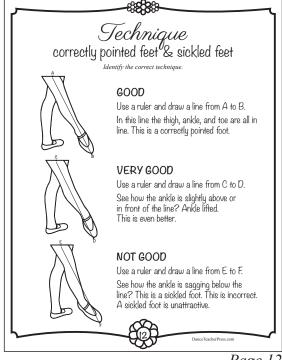


Page 10




#### Answer Key 11-13






Page 11

Page 12





Page 13

Page 14